

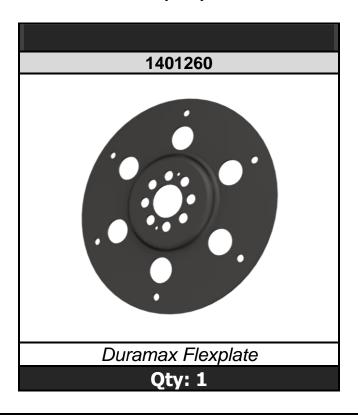
# **BD Duramax Flexplate**2500 / 3500 Automatic Transmissions 2001 - 2012

P/N# 1041260

PLEASE READ ALL INSTRUCTIONS BEFORE INSTALLATION

## KIT CONTENTS:

Please check to make sure that you have the part listed in this kit **before** you start the disassembly of your truck.



#### WELCOME

Thank you for purchasing a BD Duramax Flex Plate. Installation should occur on a vehicle properly secured to prevent rolling.

## TABLE OF CONTENTS

REQUIRED TOOLS	2
INSTALLATION	3

### REQUIRED TOOLS

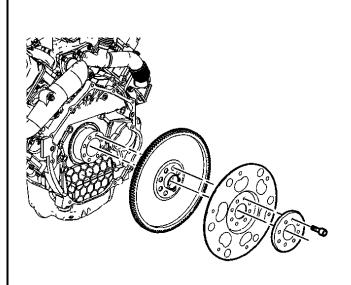
- Torque Wrench > 60 ft/lbs
- 8 Fly Wheel Bolts (GM Part # 97226126 (45mm in length))
- 1/2" Drive Long Handle Breaker Bar
- GM J45059 tool (optional)
- 14mm Allen head socket

#### INSTALLATION

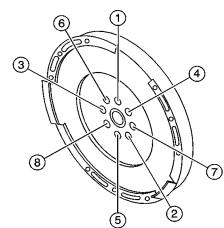


## VEHCILE SHOULD BE SAFELY SECURED BEFORE INSTALLATION.

- Remove or slide back the transmission. If you unfamilar with this process please consulant a Mitchel or GM service manual.
- 2. Remove and discard the 8 flywheel bolts.
- 3. Remove the flywheel washer and flywheel assembly.
- 4. Discard the OE flexplate.
- 5. Install BD Flexplate onto OE flywheel. Ensure dowel pin is inserted into dowel hole.
- 6. Install flywheel washer on the BD flexplate (Ensure the beveled side of the washer is facing the engine).



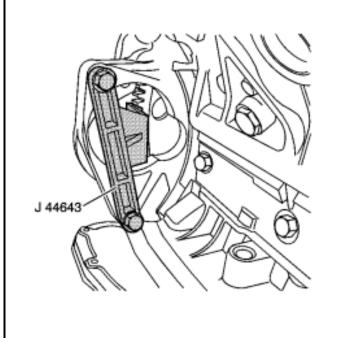
- 7. Using new bolts (14mm Allen Head), install assembly to engine. Follow the correct torque sequence.
  - a. GM Part# for bolts #97226126 (45mm in length)



	Torque Values
1 <sup>st</sup> Pass	Tighten bolts to 58 lbft (79Nm)
2 <sup>nd</sup> Pass	Torque an additional + 60° (Using J45059 GM Tool, angle gauge and large bar)
3 <sup>rd</sup> Pass	Torque an additional + 60° (Using J45059 GM Tool, angle gauge and large bar)

The GM J45059 tool is available from GM if you do not have this tool you will have to prevent the engine from rotating.

8. Remove the locking tool (J45059) and reinstall the transmission. Note that the torque convertor mounting bolts should be torqued to 44 ftlbs using a criss cross method with (blue) loctite.



Please note this product is SFI 29.3 certified. This certification is good for 3 years from the manufacturing date of the product. This date is marked on the SFI sticker.

If you have any technical difficulties, concerns, comments, or complaints, please phone our Technical Support hotline at (800) 887-5030 between 8:30am-5:00pm PST (Pacific Standard Time) Monday to Friday.